The Refinement Wiki and the International Culture of Care Network

norecopa.no/CAAT-2

PREPARE guidelines: norecopa.no/CAAT-1

Adrian Smith

adrian.smith@norecopa.no



Norecopa

Norway's National Consensus Platform for the

Three Rs: Replacement, Reduction and Refinement

and a source of global 3R resources

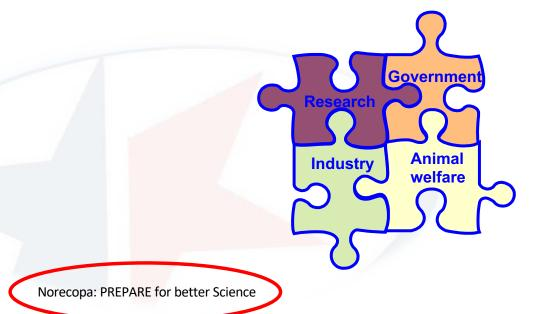


<u>European Consensus-Platform for Alternatives</u>

ecopa.eu



- Established in 2000
- Recognises National Consensus Platforms (NCPs) with 4 stakeholders equally represented:





Organisations of relevance to animal research

Organisations within Laboratory Animal Science

AAALAC International (Association for Assessment and Accreditation of Laboratory Animal Care International)

AALAS (American Association for Laboratory Animal Science)

ACLAM (American College of Laboratory Animal Medicine)

AniMatch (an online sharing platform for the exchange of organs and tissues)

ARSAL 🔀 (Asociatia Româna pentru Stiinta Animalelor de Laborator: Romanian Laboratory Animal


Norecopa: PREPARE for better Science

9,900 webpages 350,000 pageviews per year





What is Culture of Care?





Text and resources from:

The International Culture of Care Network norecopa.no/coc

A demonstrable commitment, throughout the establishment, to improving:

- animal welfare
- scientific quality
- care of staff
- transparency for all stakeholders, including the public


It goes beyond simply complying with the law!

A Culture of Care is anchored in the EU Directive 2010/63

* * * * * * * * * *

Recital 31 states:


Animal-welfare considerations should be given the highest priority in the context of animal keeping, breeding and use. Breeders, suppliers and users should therefore have an **animal-welfare body** in place with the primary task of focusing on giving advice on animal-welfare issues. The body should also follow the development and outcome of projects at establishment level, foster a climate of care and provide tools for the practical application and timely implementation of recent technical and scientific developments in relation to the principles of replacement, reduction and refinement...




'Fostering a Culture of Care

Ensuring an appropriate culture of care is in everyone's interests, as it will promote improved animal welfare and therefore enhanced scientific outcomes, and give all those involved in the establishment confidence that delivering high quality animal care and use practices is an important priority.

ec.europa.eu/environment/chemicals/lab_animals/pdf/guidance/animal_welfare_bodies/en.pdf



- Shared responsibility (without loss of individual responsibility) towards animal care, welfare and use.
- A pro-active approach towards improving standards, rather than merely reacting to problems when they arise.
- Effective communication throughout the establishment on animal welfare, care and use issues and the relation of these to good science
- A no-blame culture



How?


Although, the culture of care should permeate throughout all levels of the establishment, it is essential that senior staff should take the lead, and visibly demonstrate their commitment to, and support for, a good culture of care within the establishment.

Management should acknowledge and appreciate efforts of staff to promote an effective culture of care, for example as part of staff appraisal criteria or by developing award programmes for Three R initiatives.

Further advice in the Guidance Documents on Inspections and Enforcement, and Education and Training Framework







http://ec.europa.eu/environment/chemicals/lab animals/pdf/guidance/education training/en.pdf



- 1. Encourage scientists to work with (and value the contribution of) animal technologists and care staff
- 2. Provide for on-going involvement of project licence holders in the AWB
- 3. Provide the opportunity and encouragement for any staff member to raise issues with, and to attend AWB meetings
- 4. Communicate with all staff and spread the word about the 3Rs, welfare improvements, policy changes, roles of care staff, training persons and veterinarians, and the AWB itself
- 5. Provide information on the role and functions of the AWB for new staff and encourage their contributions





Space Shuttle (NASA)



no.wikipedia.org



cbsnews.com

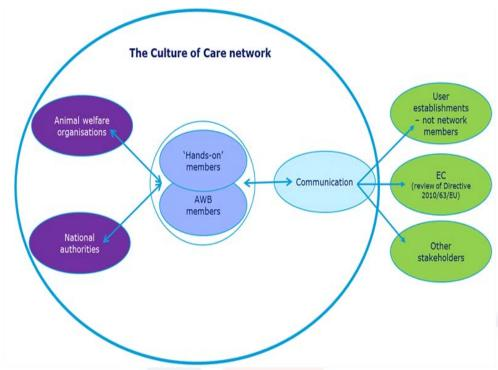








- Complex machines/animals create known or unknown unknowns
- Possible design weaknesses must be discussed (damage from foam, and susceptibility to low temperature, which the engineers knew about!)
- Avoid "pressure to launch" (political, media) = Publish or perish.
- Don't make bad management decisions:
 "We've got away with it before"
 "We've managed to publish the experiments before"
- Often a combination of many factors, each of which may be harmless until they
 occur simultaneously
 Don't ignore "insignificant" issues!



The International Culture of Care Network

norecopa.no/coc

39 members from user establishments, competent authorities, communication and interest organisations, in **17 countries**

Establishing a new file-sharing platform and email address in June 2020

Starting three sub-groups:

- Animal welfare in genetically altered lab animals
- Anaesthesia, care, welfare, severity, humane endpoints
- Fthical review

Proposed by Thomas Bertelsen at the FELASA Congress in 2016

Communication and the Culture of Care

Penny Hawkins, RSPCA Research Animals Department on behalf of the International Culture of Care Network*

Effective two-way communication between scientists and animal technologists is essential for a good Culture of Care

The European Commission suggests the 'development of formal and informal communication channels, for mutual benefit with respect to science and animal welfare' Here are some examples from International Culture of Care network members

Regular meetings

Scheduled meetings for scientists, animal technologists, vets, unit managers and AWERB members



Regular refresher/update meetings for all organised by NTCO

Special events

Duo-talks: researcher talks about their science, and animal technologists talk about techniques and animal care within the project

ELH organises an informal

ELH organises an informa meeting for all, in which anyone can raise welfare issues



Building communication into existing processes

Each study has a prestart and wash-up meeting involving everybody

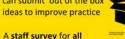


Three Rs improvements reported to AWERB & shared at external user meetings



Other ideas

A **'boxless' event**: anyone can submit 'out of the box' ideas to improve practice



e.g. how much do you agree with statements such as 'in our group we listen to each others' ideas about animal welfare'







norecopa.no/CoC



Recognition of a culture of care: **3R prizes**





Norecopa's 3R Prize

In 2010 Norecopa established a prize for outstanding efforts to advance "the 3Rs" (Replacement, Reduction & Refinement) in connection with animal research.

The aim of the prize is to increase awareness and use of the 3R principle in research. Special emphasis is placed on advances in research and development which benefit Norwegian conditions. The prize can be awarded for scientific, technical or administrative work.

The prize consists of NOK 30,000 and a diploma. It is awarded in connection with Norecopa's Annual General Meetings.

Do you wish to nominate someone, or yourself, for the prize?

The deadline is 15 March each year. Nominations can be sent at any time of year to Norecopa's secretary.

The nomination form can be downloaded here

The statutes for the prize can be read here

More information in Norwegian about the prizewinners and the nominees.

Other 3R Prizes:

3R-prize from the Danish 3R-centre

3R-prize from the British 3R-centre NC3Rs

3R Science Prize and 3R Laboratory Technician Prize 7 from EPAA ((European Partnership for Alternatives to Animal Testing)

Nordic Research Prize , warded by Alternativfondet and Forsøgsdyrenes Værn (won by Adrian og Karina Smith in 2003)

Ursula M. Händel Prize

SGV Award (3R prize from the Swiss Laboratory Animal Science Association)

Global overview of 3R Awards 🔀

norecopa.no/about-norecopa/3r-prize

- Newsletters
- Events and awards for technicians
- Public pledge from the company





Concept Paper


3Rs-Related and Objective Indicators to Help Assess the Culture of Care

mdpi.com/2076-2615/9/11/969/htm

Table 3. Suggestions for objective indicators of a good Culture of Care, based on [11].

- . Staff numbers appropriate to the size of the establishment, type of work, and type of animals
- . Low turnover of staff and minimal need for agency staff to 'fill the gaps'
- · Staff have sufficient time and resource for daily, adequate routine monitoring
- · Attending veterinarian visits regularly and is sufficiently available to provide advice
- Person responsible for overseeing the welfare and care of the animals (e.g., Named Animal Care and Welfare Officer in the UK, Directive Art 24 1a) meets regularly with users and is
 aware of their work
- . Person responsible for ensuring that staff have access to species-specific information (e.g., Named Information Officer in the UK, Directive Art 24 1b) has adequate resource for the role
- Person responsible for ensuring compliance (e.g., Establishment Licence Holder in the UK, Directive Art 20 2) regularly meets with the other responsible persons and the Animal Welfare Body
- . Clear audit trails of communications between scientists and animal technologists (see also examples from the Culture of Care network [12])
- · A clear system for raising concerns that is supported by management
- Well-maintained training records
- Program to review and reassess competence
- Regular Animal Welfare Body meetings with feedback to staff

Real-life examples and practical advice for Animal Welfare Bodies from the RSPCA



rspca.org.uk/webContent/staticImages/Downloads/PromotingACultureOfCare.pdf



OPTIMAL ANIMAL WELFARE

Supporting structures

What we think –

BODIES

3R INITIATIVES

SOPs –
INSTRUCTIONS –
GUIDANCE DOCS
ANIMAL WELFARE

USER-ESTABLISHMENT POLICIES 3R AWARD
CARETAKER OF T

MONTH

CULTURE OF CARE

RSPCA AWERB sheet - Promoting a Culture of Care

References

- The Culture of Care a working concept: <u>norecopa.no/media/7711/culture-of-care-working-concept.pdf</u>
- 2. Norecopa Culture of Care page: norecopa.no/coc
- 3. A working document on Animal Welfare Bodies and National Committees to fulfil the requirements under the Directive:
 - ec.europa.eu/environment/chemicals/lab_animals/pdf/guidance/animal_welfare_bodies/ en.pdf [Note: Animal Welfare Bodies are the local committees required at each establishment under the EU Directive that regulates animal care and use. They have many tasks in common with the UK AWERB, but are not expected to review project applications or consider wider ethical issues.]
- How effectively are Animal Welfare Bodies (AWBs) driving the Culture of Care, as set out in the EC working document on AWBs and national committees?: norecopa.no/media/2288/awbs-driving-the-culture-of-care-july-2019.pdf
- 5. RSPCA/LASA Guiding principles on good practice for AWERBs: tinyurl.com/AWERB-RSPCA-LASA
- Assessing the Culture of Care: a survey of network members: rspca.org.uk/webContent/staticImages/Downloads/CultureOfCareNetworkSurveyReportFinal17.pdf
- Assessing and benchmarking 'Culture of Care' in the context of using animals for scientific purpose (by European Federation of Pharmaceutical Industry Associations): <u>efpia.eu/publications/downloads/efpia/assessing-and-benchmarking-culture-of-care-in-the-context-of-using-animals-for-scientific-purpose/</u>
- 3Rs-related and objective indicators to help assess the Culture of Care: mdpi.com/2076-2615/9/11/969/htm
- 9. For further information, contact asc.secretariat@homeoffice.gov.uk
- 10. Communication and the Culture of Care sheet of examples: <u>norecopa.no/media/8159/communication-and-the-culture-of-care-frow-the-culture-of-care-network.pdf</u>
- Communication and the Culture of Care poster to print and display: rspca.org.uk/webContent/staticlmages/Downloads/CommunicationAndTheCultureOfCarePoster2019.pdf
- 12. Cost of Caring: aalas.org/education/educational-resources/cost-of-caring
- 13. RSPCA Culture of Care resources:

science.rspca.org.uk/sciencegroup/researchanimals/reportsandresources/details/-/articleName/culture-of-care

RSPCA Research Animals Department March 2020

rspca.org.uk/webContent/staticImages/Downloads/PromotingACultureOfCareReferences.pdf



Klein HJ & Bayne KA (2007): Establishing a Culture of Care, Conscience, and Responsibility: Addressing the Improvement of Scientific Discovery and Animal Welfare Through Science-Based Performance Standards. *ILAR Journal*, 43(1), 3-11.

http://ilarjournal.oxfordjournals.org/content/48/1/3.full

A culture of care, conscience, and responsibility relies on the establishment of an effective program of self-monitoring. This process entails building a trust relationship with oversight bodies (e.g., US Department of Agriculture,

Office of Laboratory Animal Welfare, and AAALAC International); the application of sound ethical principles, which will ensure an appropriate level of resources for the program; and establishing and sustaining an appropriate institutional organization that includes vigilant monitoring of the program.

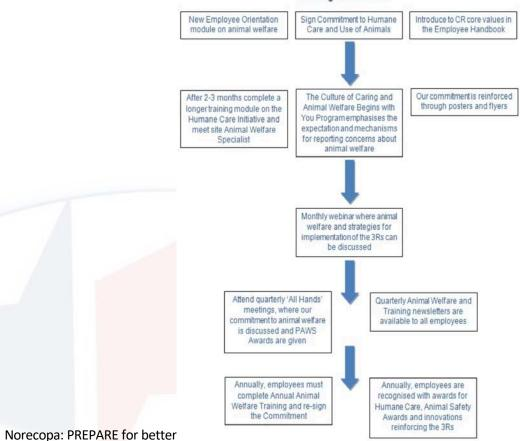
As Dr. Alan C. Rosenquist, Chair of the University of Pennsylvania Institutional Animal Care and Use Committee has stated, "Let's regulate ourselves or someone with a ".gov" address will do it for us."



Marilyn Brown, Charles River: Creating a Culture of Care

https://www.nc3rs.org.uk/news/creating-culture-care







National Animal Ethics Advisory Committee



A guide for people working with animals in research, testing and teaching



mpi.govt.nz/dmsdocument/1473



Closely related to a culture of care is the concept of a **Culture of Challenge** (Louhimies, 2015).

Look for the acceptable, rather than choosing the accepted.

"because we've always done it that way»

«as often as necessary»





https://medium.com/the-composite/in-defence-of-the-emperors-new-clothes-dd23b1c04455



Carol M. Newton (1925-2014)



National Library of Medicine

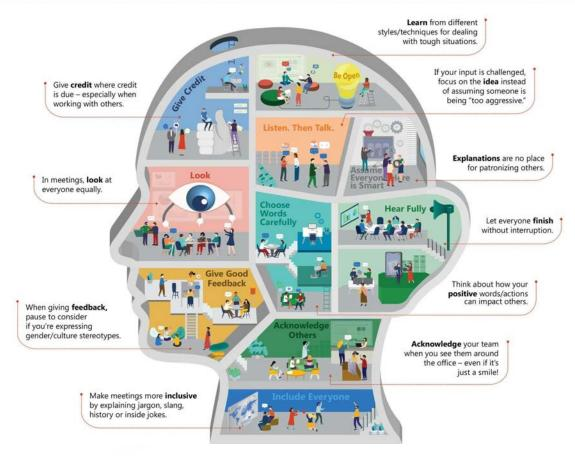
The three S's

- Good Science
- Good Sense
- Good Sensibilities

https://norecopa.no/3S

Be Human at Work

Lola Ball, @MicrosoftWomen



Compassion fatigue



Going home checklist

- Take a moment to think about today.
- Acknowledge one thing that was difficult during your working day let it go.
- Consider three things that went well.
- Check on your colleagues before you leave are they OK?
- Are you OK? Your senior team are here to support you.
- Now switch your attention to home rest and recharge.



dbth.nhs.uk/news/the-going-home-checklist

KNOWLEDGE – SKILLS – ATTITUDE



C ommitment to continually improve standards of animal welfare, ethics, health and safety

Undertake training regularly and keep informed of the latest 3R developments

L ip service banned: a positive and optimistic mind-set is needed

T ransparency, including the general public and all other stakeholders

Understand the need for individual responsibility to nurture the culture

Right to challenge and question the use of animals, the choice of husbandry methods and the procedures

E ducate about alternatives at an early stage of employment

On the ball: a pro-active approach, rather than just reacting to problems when they arise

F ind the time needed

Concerns can be aired without consequences for the whistleblower

Award good initiatives and promote individual thinking

Researchers and staff interact well, ensuring research integrity and quality

E veryone, from leadership downwards, is willing to implement a CoC

Would you like to join the Network? Details on norecopa.no/coc



The Refinement Wiki



wiki.norecopa.no

Born from the knowledge that a lot of good ideas on refinement circulate on discussion forums, but never get published.

Designed to be

- a portal for rapid publication and dissemination of these ideas
- a place to identify experts on specific refinement techniques
- an aid to finding collaborators for multi-lab studies on refinement
- a "bulletin board" where colleagues can be encouraged to share experiences or develop new strategies

wiki.norecopa.no



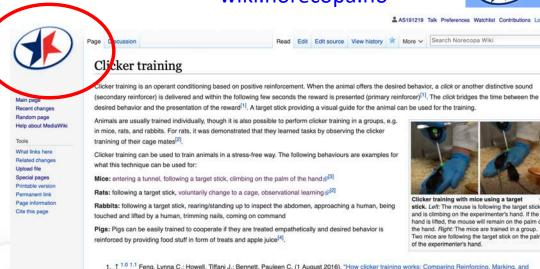
- All bona fide members of the research animal community are welcome to contribute
- Cannot create or edit pages unless you are logged in as a registered user
- Contents are not curated by Norecopa
- Anonymous usernames, e.g. AS191219
- Talk page for every user where comments or questions can be posted
- 26 registered users at present (end of May 2020)
- Simple instruction manual written by Norecopa
- No special computing skills needed!

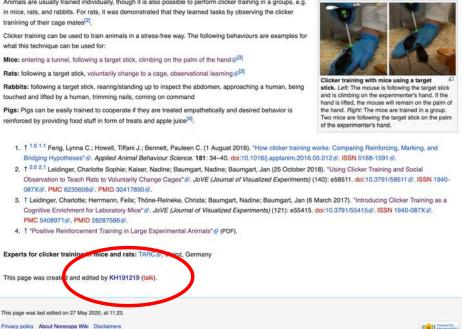
wiki.norecopa.no



AS191219 Talk Preferences Watchlist Contributions Log out

Return to homepage





wiki.norecopa.no



Pages created as of today

- Adrian Smith
- Analgesia
- Clicker training
- Contingency plans
- · Detection of pain and distress in mice
- Experimental Autoimmune Encephalomyeltis (EAE)

- Facial expression analysis
- Intraperiteonal injection
- Lumpfish
- Main Page
- Mouse Grimace Scale
- Mouse handling

- · Nest building material
- Rotarod Test
- TTEAM and TTouch
- Tail vein injection
- · Tumour cell implant into mammary fat pad
- Ulcerative Dermatitis in Mice



The Refinement Wiki can help to highlight new refinements



photo:NMBU

SCID-Hu mice immunized with a pneumococcal vaccine produce specific human antibodies and show increased resistance to infection.

Saphenous vein puncture for blood sampling of the mouse, rat, hamster, gerbil, guinea-pig, ferret and mink

Visibility! Not necessarily in a high-impact journal.



The title and abstract are critical, because they are often the only parts that are indexed. They must be informative and contain 3R-terms!

The development of Response Surface Pathway Design in toxicity studies

The development of Response Surface Pathway Design to reduce animal numbers in toxicity studies

































norecopa.no/PREPARE/prepare-checklist

PREPARE



The PREPARE Guidelines Checklist

Planning Research and Experimental Procedures on Animals: Recommendations for Excellence

Adrian J. Smith^a, R. Eddie Clutton^a, Elliot Lilley^a, Kristine E. Aa. Hansen^a & Trond Brattelid^a

*Norecopa, c/o Norwegian Veterinary Institute, P.O. Box 750 Sentrum, 0106 Oslo, Norway; *Royal (Dick) School of Veterinary Studies, Easter Bush, Midothian, EH25 9RG, U.K.: 'Research Animals Department, Science Group, RSPCA, Wilberforce Way, Southwater, Horsham, West Sussex, RH13 9RS, U.K.: Section of Experimental Biomedicine, Department of Production Animal Clinical Sciences, Faculty of Veterinary Medicine, Norwegian University of Life Sciences, P.O. Box 8146 Dep., 0033 Oslo, Norway; 'Division for Research Management and External Funding, Western Norway University of Applied

PREPARE! consists of planning guidelines which are complementary to reporting guidelines such as ARRIVE2. PREPARE covers the three broad areas which determine the quality of the preparation for animal stu-

- 1. Formulation of the study
- 2. Dialogue between scientists and the animal facility
- 3. Quality control of the components in the study

The topics will not always be addressed in the order in which they are presented here, and some topi checklist can be adapted to meet special needs, such as field studies. PREPARE includes guidance on facilities, since in-house experiments are dependent upon their quality. The full version of the guideline website, with links to global resources, at https://norecopa.no/PREPARE.

The PREPARE guidelines are a dynamic set which will evolve as more species- and situation-specific guidelines are produced, and as best practice within Laboratory Animal Science progresses.

Topic	Recommendation						
(A) Formulation of the study							
1. Literature searches	Form a clear hypothesis, with primary and secondary outcomes. Oncider the use of systematic reviews. Deadis, upon database and information appecialist to be consulted, and construct earch terms. Assess the relevance of the species to be used, its biology and suitability to answer the experimental specialisms with the inset suiffering, and the wolfers needs. Assess the reproducibility and translatability of the project.						
2. Legal issues	Consider how the research is affected by relevant legislation for animal research and other areas, e.g. animal transport, occupational health and safety. Locate relevant guidance documents (e.g. EU guidance on project evaluation).						
3. Ethical issues, harm-benefit assessment and humane endpoints	□ Construct a lay summary. □ In dialogue with ethics committees, consider whether statements about this type of research have already been produced. □ Address the 3Rs 'peplacement, reduction, refinement) and the 3Ss (good science, good sense, noord sensibilities)						
	Consider per-registration and the publication of registive results. Perform a harm-benefit assessment and justify any likely animal harm. Discuss the learning objectives, if the animal use is for educational or training purposes. Tabloant a sering cassification to the project. Define objective, easily measurable and unequivical humane endpoints. Discuss the justification, if any, for death as an end-point.						
Experimental design and statistical analysis	consider pilot studies, satistical power and significance eves. offere the experimental unit and decide upon animal numbers. Choose methods of randomisation, prevent observer bias, and decide upon inclusion and exclusion criteria.						

	(B) Dialogue between scientists and the animal facility			
	5. Objectives and timescale, funding and division of labour	□ Arrange meetings with all relevant staff when early plans for the project exist. □ Construct an approximate timescale for the project, indicating the need for assistance with preparation, animal care, procedures and waste disposal/decontamination. □ Discuss and disclose all expected and potential costs. □ Construct a detailed plan for division of labour and expenses at all stages of the study.		
5	6. Facility	Conduct a physical inspection of the facilities, to evaluate building and equipment standards and needs. Discuss staffing levels at times of extra risk.		
	ation and	Assess the current competence of staff members and the need for further education or training prior to the study.		
	risks, waste disposal and decontamination	Perform a risk assessment, in collaboration with the animal facility, for all persons and animals affected unreceptly or instructing or in study. Assess, and if necessary produce, specific guidance for all stages of the project. Discuss means for containment, decontamination, and disposal of all items in the study.		
		(C) Quality control of the components in the study		
	9. Test substances and procedures	Provide as much information as possible about test substances. Consider the feasibility and validity of test procedures and the skills needed to perform them.		
	10. Experimental animals	Decide upon the characteristics of the animals that are essential for the study and for reporting. Avoid generation of surplus animals.		
	11. Quarantine and health monitoring	☐ Discuss the animals' likely health status, any needs for transport, quarantine and isolation, health monitoring and consequences for the personnel.		
	12. Housing and husbandry	Attend to the animals' specific instincts and needs, in collaboration with expert staff. Discuss acclimatization, optimal housing conditions and procedures, environmental factors and any experimental limitations on these (e.g. food deprolation, splittary housing).		
	13. Experimental procedures	Develop refined procedures for capture, immobilisation, marking, and release or rehoming. Develop refined procedures for substance administration, sampling, sedation and anaesthesia, surgery and other techniques.		
	14. Humane killing. release, reuse or rehoming	Consult relevant legislation and guidelines well in advance of the study. Define primary and emergency methods for humane killing. Assess the competence of those who may have to perform these tasks.		
	15. Necropsy	Construct a systematic plan for all stages of necropsy, including location, and identification of all		

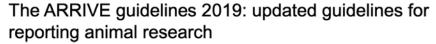
- 1. Smith AJ, Clutton RE, Lilley E, Hansen KEA & Brattellid T. PREPARE: Guidelines for Planning Animal Research and Testing.
- Labora tory Animals, 2017, DOI: 10.1177/0023677217724823.
- 2. Kilkenny C, Browne WJ, Cuthill IC et al. Improving Bioscience Research Reporting: The ARRIVE Guidelines for Reporting Animal Research. PloS Biology, 2010; D0I: 10.1371/journal.pbio.1000412.

https://norecopa.no/PREPARE | post@norecopa.no | @norecopa

animals and samples.

Recommen dation







		ARRIVE Essential 10			
Study design	1	For each experiment, provide brief details of study design including: a. The groups being compared, including control groups. If no control group has been used, the rationale should be stated. b. The experimental unit (e.g. a single animal, litter, or cage of animals).			
Sample size	2	Specify the exact number of experimental units allocated to each group, and the total number in each experiment. Also indicate the total number of animals used. b. Explain how the sample size was decided. Provide details of any a priori sample size calculation, if done.			
Inclusion and 3 exclusion criteria		a. Describe any criteria established a priori for including and excluding animals (or experimental units) during the experiment, and data points during the analysis. b. For each experimental group, report any animals, experimental units or data points not included in the analysis and explain why. c. For each analysis, report the exact value of N in each experimental group.			
Randomisation	4	Describe the methods used: a. To allocate experimental units to control and treatment groups. If randomisation was used provide the method of randomisation. b. To minimise potential confounding factors such as the order of treatments and measurements, or animal/cage location.			
Blinding	5	Describe who was aware of the group allocation at the different stages of the experiment (during the allocation, the conduct of the experiment, the outcome assessment, and the data analysis).			
Outcome measures	a. Clearly define all outcome measures assessed (e.g. cell death, molecular mar behavioural changes). b. For hypothesis-testing studies, specify the primary outcome measure, i.e. the measure that was used to determine the sample size.				
Statistical methods	7	a. Provide details of the statistical methods used for each analysis. b. Specify the experimental unit that was used for each statistical test. c. Describe any methods used to assess whether the data met the assumptions of the statistical approach.			
Experimental animals	8	a. Provide details of the animals used, including species, strain and substrain, sex, age or developmental stage, and weight. b. Provide further relevant information on the provenance of animals, health/immune status, genetic modification status, genotype, and any previous procedures.			
Experimental procedures 9 For each experimental group, including controls, describe the procedures in en allow others to replicate them, including: a. What was done, how it was done and what was used. b. When and how often. c. Where (including detail of any acclimation periods). d. Why (provider attionale for procedures).		a. What was done, how it was done and what was used. b. When and how often. c. Where (including detail of any acclimation periods).			
Results	10	For each experiment conducted, including independent replications, report: a. Summary/descriptive statistics for each experimental group, with a measure of variability where applicable, b. If applicable, the effect size with a confidence interval.			

biorxiv.org/content/10.1101/703181v1

Reference to 3R-related issues





		Recommended Set		
Abstract	11	Provide an accurate summary of the research objectives, animal species, strain and sex, key methods, principal findings, and study conclusions.		
Background	12	a. Include sufficient scientific background to understand the rationale and context for the study, and explain the experimental approach. b. Explain how the animal species and model used address the scientific objectives and, where appropriate, the relevance to human biology.		
Objectives	13	Clearly describe the research question, research objectives and, where appropriate, specific hypotheses being tested.		
		Provide the name of the ethical review committee or equivalent that has approved the use of animals in this study and any relevant licence or protocol numbers (if applicable). If ethical approval was not sought or granted, provide a justification.		
Housing and usbandry 15 Provide details of housing and husbandry conditions, including any environmental enumbers of the state of the s				
monitoring suffering and distress. b. Report any expected or unexpected adverse events.		A CAMPARA DE CONTRA DE CON		
Interpretation /scientific implications	17	a. Interpret the results, taking into account the study objectives and hypotheses, current theory and other relevant studies in the literature. b. Comment on the study limitations including potential sources of bias, limitations of the animal model, and imprecision associated with the results.		
Generalisability /translation	18	Comment on whether, and how, the findings of this study are likely to generalise to other species or experimental conditions, including any relevance to human biology (where appropriate).		
		Provide a statement indicating whether a protocol (including the research question, key design features, and analysis plan) was prepared before the study, and if and where this protocol was registered.		
Data access	20	Provide a statement describing if and where study data are available.		
interests this should be stated. b. List all funding sources (including grant identifier) and the		a. Declare any potential conflicts of interest, including financial and non-financial. If none exist, this should be stated. b. List all funding sources (including grant identifier) and the role of the funder(s) in the design, analysis and reporting of the study.		

biorxiv.org/content/10.1101/703181v1

Reference to 3R-related issues



Some of the other resources on the Norecopa website

- Databases embedded in the site
- Webinars and meetings calendar
- Presentations
- Position statements
- Overview of severity classification
- Overview of European 3R centres
- Newsletters

Databases & Guidelines

norecopa

Published lists of resources are difficult to search and quickly become outdated. Lists on a website are easier to search, but do not enable the use of filters or intelligent search engines.

Norecopa has therefore constructed four databases, which together with all the text on this website can be searched simultaneously using the search field at the top of every page.

- > 3R Guide: a global overview of databases, guidelines, information centres, journals, email lists, regulations and policies which may be of use when planning experiments which might include animals. A quick overview of all the guidelines can be accessed here. Norecopa has written several of these, including the PREPARE guidelines for planning animal research and testing.
- NORINA: a global overview of audiovisual aids and other items which may be used as alternatives or supplements to animals in education and training at all levels from junior school to University, including dissection alternatives and surgical simulators.
- > <u>TextBase</u>: a global overview of textbooks and other literature within laboratory animal science and related topics.
- > Classic AVs: a subset of NORINA covering audiovisual aids that are based on older technology.

These databases are updated regularly. Please give us feedback if you discover errors or omissions.

The Norecopa website also includes three other collections:

- > NAL: a collection of literature references relating to the 3Rs from the US National Agricultural Library
- European Commission Inventory of 3Rs Knowledge Sources: a collection of over 800 resources collected by the Commission in 2016
- > European Commission Inventory of 3Rs Education and Training Resources, a collection of over 560 items collected in 2018

norecopa.no/databases-guidelines



EU Commission dataset on Educational and Training Resources

norecopa.no/european-commission-inventory-of-3rs-education-training-resources

The Laboratory Animal Science European Union - FELASA function A/B/C/D European Commission Inventory of 3Rs Education & Training Resources/131323 The Laboratory Animal Science European Union Functions Course takes place at the Laboratory for Research of the Musculoskeletal System of the National & Kapodistrian University of Athens, Greece, and covers the Modules which are necessary for people who perform the four functions, as stated in article 23 of the Directive 2010/63/EU. The Course covers basic training modules for researchers and personnel who perform procedures (function A), take care of animals (function C), euthanize animals (function D) and design procedures and projects (function B). The LAS EU Functions Course has been accredited by the Education & Training Board of FELASA, according to the Board's accreditation scheme which ensures high quality education in LAS, following the requirements stated in the Directive 2010/63/EU and the European Commission Guidelines (Working document on the development of a common education and training framework to fulfill the requirements under the Directive (Brussels, 19-20 February 2014). The Course is included in the list of Accredited Courses of the FELASA website and has the code number F056/16.

566 results



Search filters



norecopa.no / Meetings / Meetings Calendar

norecopa.no/meetings/meetings-calendar

Webinar and Meetings calendar

Links to past meetings can be accessed here (Many of these links will eventually die out, but they still give a useful overview of organisers and locations of relevant meetings within laboratory animal science, and it is often possible to contact the organisers for more information).

N.B. For information about courses in laboratory animal science. click here.

June 2020

- > Minor procedures on mice &, Stockholm, 2 June 2020 (cancelled)
- > Gut microbiota: variability and translability in rodent models ♂, webinar, 2 June 2020
- Advances in Cell and Tissue Culture (ACTC2020) , Cardiff, 2-3 June 2020, postponed, details to be announced
- > Introduction to Biosecurity @, England, 3 June 2020, postponed until Autumn 2020
- 7th Annual 3Rs Symposium: Practical Solutions and Success Stories , Beltsville, 4 5 June 2020, virtual meeting
- > 21st International ESTIV conference , Barcelona, 8-11 June 2020, postponed to 2021

Norecopa: PREPARE for

Communicating Animal Research - An Education and Training workshop

 _o, Bergen,
 9-10 June 2020, postponed to 2021

Pdf files of 80+ presentations held at Norecopa's meetings









Norecopa: PREPARE for better Science



Field research 2017

Presentations

Fish 2009 | Agricultural animals 2012

norecopa.no/meetings/presentations

Meetings Calendar | An informal guide to arranging a scientific meeting



Past meetings

Most of the presentations on this page are from events arranged by Norecopa. A few of them are from external events where Norecopa's staff have lectured.

They are grouped into

Koenig 101017.pdf

- > General presentations
- > Care and use of animals in field research
- > Care and use of farm animals in research
- > Care and use of fish in research

Title	Speaker	Affiliation	Year
General presentations			
Design of animal studies: Increasing	Adrian Smith	Norecopa	2020
reproducibility and animal welfare			
PREPARE before you ARRIVE: Good	Adrian Smith	Norecopa	2019
reporting relies on good planning			
Animal-free testing and humans-on-a-chip	Leopold Koenig	TissUse GMBH,	2017
How far have we come? ♂	ar have we come? &		
Nordic 3R-Centres: What can we offer?	Tom Bengtsen	Denmark's 3R- Center	2017
Prize-winning 3R activity in Norway 🗷	Gøril Eide	University of Tromsø, Norway	2017
Have the 3Rs made any difference? ♂	Elliot Lilley	RSPCA, UK	2017

Homemade educational materials



norecopa.no/education-training/homemade-educational-materials





+ the **NORINA database** of approx. 3,000 audiovisual aids for use in education and training Established in 1991, updated weekly. norecopa.no/NORINA









overview of resources suitable for home learning during the Covid-19 pandemic:



From **3R-Guide** (380 guidelines for animal research and testing) norecopa.no/3r-guide





Guidance on the severity classification of procedures involving fish

Report from a Working Group convened by Norecopa

Expert working group on severity classification of scientific procedures performed on animals

FINAL REPORT

Brussels, July 2009

Food deprivation in rodents
Toe clipping in mice
Pain relief in rodents
Fin clipping in fish

Conducted in support of the revision of Directive $86\,600\,\text{EEC}$ on the protection of animals used for scientific purposes

Commission europeenne B-10ah Brushler / Buspece Commisse B-10ah Brusse - Ressum Trestnore (32-2-29) 11-11.

http://ec.europa.eu/environment/chemicals/lab animals/pdf/report ewg.pdf

P Hawkins, N Dennison, G Goodman, S Hetherington, S Llywelyn-Jones, K Ryder and AJ Smith

Laboratory Animals, 45: 219-224, 2011

Norecopa: PREPARE for better Science norecopa.no/categories

Mild, Moderate or Severe? A compilation of severity classification



Moderate / severity degre

Frequent application of test

substances which produce

moderate clinical effects,

and withdrawal of blood

conscious animal within a

few days without volume

Repeated injections at short Implants and permanent

procedure or causing mild Examples: Attachment of

long-term constraint on an implants on the locomotor

Implanted iv catheters with the femoral artery.

created by means of a deep

surgical procedure and

apparatus or other large

novement (e.g. dorsal

via the left carotid artery or

in the abdominal aorta via

ombination of a venous

and arterial catheter.

within 24 hours). Implants

and permanent accesses

means of a deep surgical

Examples: Chronic iv

Intravenous osmotic

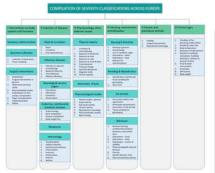
dogs. Implantation of

indwelling catheters in

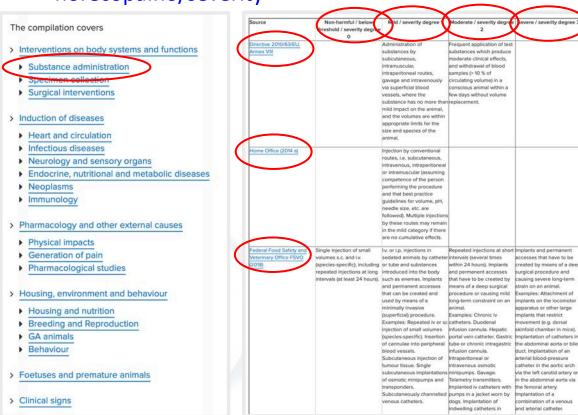
amples (> 10 % of

circulating volume) in a

evere / severity degree 3



norecopa.no/severity



norecopa.no / Overview of European 3R Centres

norecopa.no/3REuropeOverview

This page gives an overview of European 3R Centres.

Click on the map below, or here, to access an interactive pdf file of this image, with links to information about each centre. On the interactive map you can click on the flags or the text, for more information about each Centre.

A simple list of the European centres can be accessed here.

How about an overview of 3R Centres in the USA & Canada?



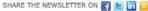
Minutes from the meetings of European 3R Centres & held at EURL ECVAM, Ispra, in 2015 and 2016.

Norecopa:

This map should be used in conjunction with Norecopa's worldwide overview of Laboratory Animal Science associations and other relevant organisations.



Homepage Tell a friend | Subscribe | Tr Unsubscribe







Welcome to Norecopa's third newsletter in 2020. *Please share this with your colleagues and friends!* In these difficult times, let us all devote time to culturing care.

You can tip a friend, subscribe or unsubscribe, and share the newsletter on social media using the links above. We are on Facebook [7] and Twitter [7].

 $\frac{\mbox{All Norecopa's newsletters can be read here}}{\mbox{Norecopa's website.}} \mbox{ and their content is indexed by the search engine on $Norecopa's website.}$

Norecopa also maintains a newsfeed, with English and Scandinavian language items about Laboratory Animal Science in Europe, and an international Webinar and Meetings Calendar, which is updated several times a week.

This newsletter contains the following items (if some links do not work, check that your mail program has opened the whole of the newsletter):

- Overview of 3R Education and Training Courses
- Covid-19 and Contingency Plans
- Resources for home learning
- . Update on the Refinement Wiki
- Update on PREPARE
- . News from other 3R Centres
- News of other 3R initiatives
- . Update on the World Congress in Maastricht
- · Glimpses from research
- · Food for thought
- · From the media
- Webinar and Meetings Calendar
- Have your colleagues re-subscribed?

norecopa.no/news/newsletters

7-8 times a year, in English

800 international subscribers







Coming together is a beginning

Keeping together is progress

Working together is success

Edward Everett Hale

Thanks to Norecopa's main sponsors:

- norecopa
- Standing Committee on Business Affairs, Norwegian Parliament
- Norwegian Ministries of Agriculture and Fisheries
- Research Council of Norway
- Laboratory Animals Ltd.
- Architect Finn Rahn's Legacy
- Nordic Society Against Painful Experiments (NSMSD)
- Norwegian Society for Animal Protection (Dyrebeskyttelsen Norge)
- Norwegian Animal Protection Alliance (Dyrevernalliansen)
- Novo Nordisk
- Sanofi
- Scottish Accreditation Board (SAB)
- Stiansen Foundation
- Universities Federation for Animal Welfare (UFAW)
- US Department of Agriculture (USDA)

Graphics: colourbox.com













Dyrebeskyttelsen Norge













norecopa.no/CAAT-2

English-language newsletters

