A Good Death? Are our methods of killing animals humane?

Huw Golledge, Ph.D

Comparative Biology Centre Institute of Neuroscience Newcastle University

huw.golledge@newcastle.ac.uk



Aims

Examine the current state of knowledge regarding animal welfare aspects of the humane killing of lab animals – especially rodents

Pay particular attention to those methods permitted in the new EU directive (2010/63/EU)

Look especially at the problems with CO₂ and whether any alternative inhalation method is better

Why is the issue important?

We use large numbers of animals in the name of scientific research.

Almost all of these will have to be killed.

For instance; >20,000 rodents per year in my medium sized university alone.



Euthanasia

Greek: euthanasi^a, *a good death* : eu-, *good* + thanatos, *death*.

"A good death would be one that occurs with minimal pain and distress."

2007 AVMA Guidelines on Euthanasia

The term Humane Killing is perhaps more appropriate for laboratory animals

Directive 2010/63/EU

"Member States shall ensure that animals are <u>killed</u> with <u>minimum</u> pain, suffering and distress."



Directive 2010/63 (Annex IV) Permitted Killing Methods for Rodents



- Anaesthetic Overdose
- Carbon Dioxide (gradual fill only)
- Physical methods: cervical dislocation, concussion, or decapitation
- Inert Gases (Argon, Nitrogen)

Other methods acceptable if animal anesthetised first

But also,

Competent authorities can allow other methods;

If they're shown to be at least as humane or, if they're scientifically justified

or, in an emergency.



Physical Methods

- Cervical dislocation: fast, requires skill. sedate >150g
- Concussion: fast, requires skill Animals<1kg

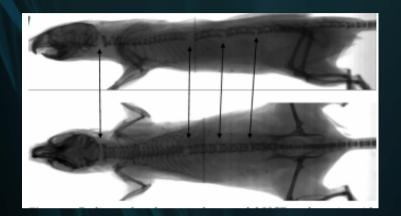


• Decapitation: only if no other method possible.

"...The level of competence of the person carrying out this operation is equally important. Animals should therefore be killed only by a competent person....."



Problems with Physical Methods





Failures – in one study 21% of mice undergoing cervical dislocation under anaesthesia kept breathing.

Incomplete dislocation, wrong vertebra (thoracic not cervical etc.)

Carbone, L et al. . "Assessing Cervical Dislocation as a Humane Euthanasia Method in Mice." *Journal of the American Association for Laboratory Animal Science* 51, 352–356.

Parenteral Anaesthetic Overdose

Typically Pentobarbitone Sodium by the intraperitoneal route

I.P. Pentobarbitone causes abdominal writhing and possibly pain due to its alkalinity.

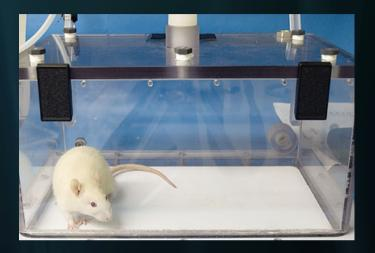


Improvements to Pentobarbitone

Adding lidocaine to the mixture significantly ameliorates nociceptive responses to pentobarbitone injection.

sodium pentobarbitone 0.4 ml/kg of (100 mg/ml) + lidocaine 10 mg/ml.

Inhalation Methods



Inhalation methods <u>may</u> not be the most humane for individual animals.

However, they're the only practical method for large numbers of animals

Most animals will be killed this way, and I will concentrate on these methods throughout the remainder of this talk

Carbon Dioxide



Most widely used method to kill lab rodents. Also widely used for poultry and pigs.

Simple, safe, effective, cheap, doesn't contaminate tissues, relatively un-distressing for operator.

REVIEW ARTICLE

Carbon dioxide for euthanasia: concerns regarding pain and distress, with special reference to mice and rats

K M Conlee¹, M L Stephens¹, A N Rowan¹ and L A King²

¹The Humane Society of the United States, Animal Research Issues, 2100 L Street NW, Washington, DC 20037, USA; ²Linacre College, Oxford University, St Cross Road, Oxford OX1 3PS, UK

Three major questions;

Does CO₂ cause pain?
Does CO₂ cause distress?
Is anything else better?

Conlee, K M, M L Stephens, A N Rowan, and L A King. "Carbon Dioxide for Euthanasia: Concerns Regarding Pain and Distress, with Special Reference to Mice and Rats." *Laboratory Animals*, 39, 137–161.

CO₂-Induced Pain

$CO_2 + H_2O \implies H_2CO_3 \implies H^+ + HCO_3^-$

Circumstantial Evidence for CO₂ - Induced Pain

Humans find CO₂ painful at concentrations > ~50%

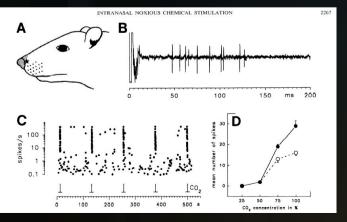
(Danneman, P J, et al. 1997. *Lab. Anim. Sci.* 47, 376–385.)

Rodents have similar nociceptors in a similar density in their nasal and ocular epithelia.

Nociceptors respond to CO₂ at similar concentrations (e.g. Peppel P, Anton F (1993). J. Neurophysiol, **70**, 2260–75)





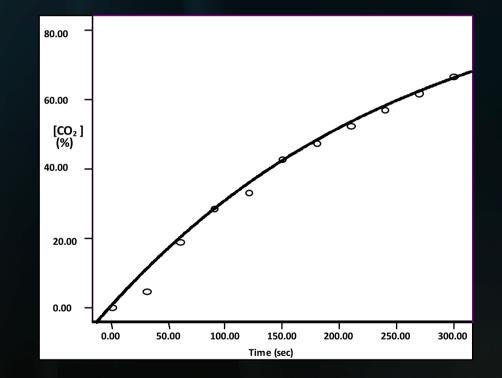


<u>BUT,</u> Using "Gradual Fill" probably avoids causing pain

Mandated by 2010/63/EU

Animal enters empty chamber

Typically, 20% of chamber volume per minute CO₂ enters



Time Course of Gradual-Fill

 CO_2 is a general anaesthetic

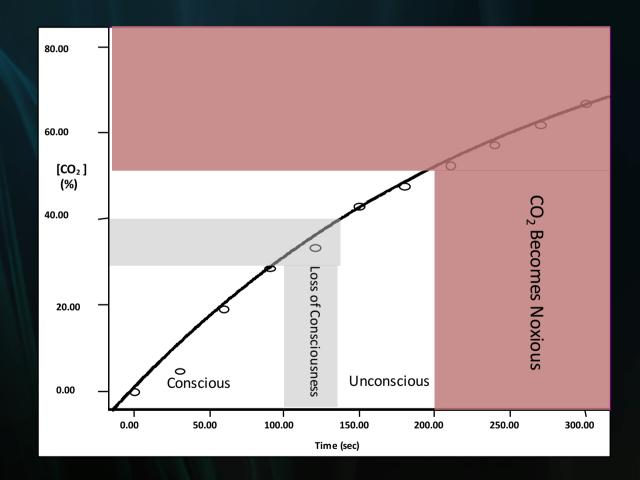
During slow-fill animals become anaesthetised before CO₂ reaches potentially painful levels

Event	Time (Seconds)	CO ₂ Concentration (%)			
Recumbency	110±6	29			
Loss of Consciousness	156±5	39			

During pre-fill or rapid-fill animals may be exposed to CO₂ concentrations 50% before losing consciousness



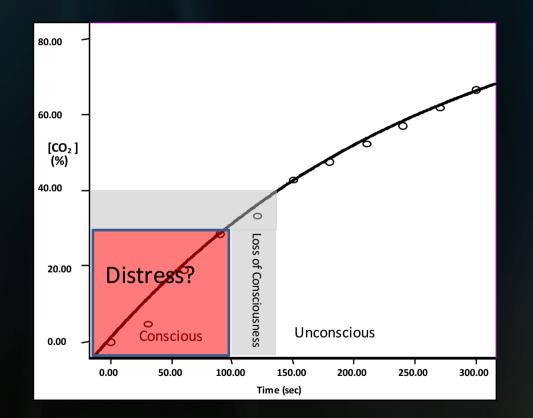
Gradual-Fill



So, why worry about slow fill?

Several studies have examined whether rodents show aversion to CO₂.

Most find evidence of aversion to relatively low levels of CO₂





Approach-Avoidance How strong is the aversion to CO₂?

Lee Niel, Richard Kirkden, Joanna Makowska and Dan Weary, Animal Welfare Program, University of British Columbia

- Rats trained to enter a chamber for a food reward – Honey Nut Cheerios.
- Chamber then filled with CO₂
- Time spent in chamber and number of cheerios eaten before leaving measured.



Kirkden RD, Niel L, et al. (2008) *Applied Animal Behaviour Science*, **114**, 216-234. Kirkden RD, Niel L, et al. (2005), *Lab Anim*, **39**, 453-5. Niel L, Weary D (2006), *Applied Animal Behaviour Science* **100**, 295-308. Niel L, Weary DM (2007), *Applied Animal Behaviour Science*, **107**, 100-109.

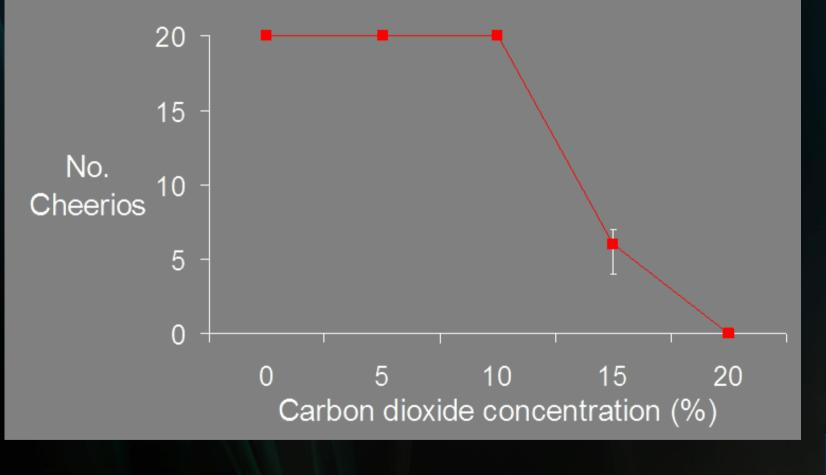


Approach-Avoidance in CO₂



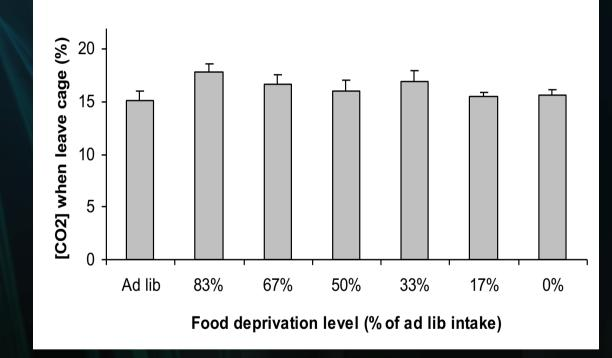


Rats are Averse to CO_2 at Concentrations > ~15%





Even Hungry Rats won't Tolerate 15% CO₂







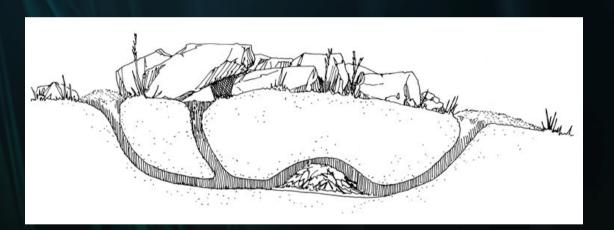
Rats <u>remember</u> that CO_2 is aversive and avoid CO_2 -paired chamber. Spend 10% less time on CO_2 side after training This learning persists for many days post-exposure.





If it's not pain, what causes aversion?

Adaptation to burrowing?



Mice can smell CO₂ at near atmospheric concentrations² – avoid 0.2%!

¹ Krohn TC, Hansen AK, et al. (2003), *Lab Anim*, 37, 94-9. ² Hu J, Zhong C, et al. (2007) *Science*, 317, 953-7

Dyspnoea

Dyspnoea - air hunger (uncomfortable urge to breathe/air starvation).


Breathing 7% CO₂ causes dyspnoea in humans.

May also occur in rodents



Banzett RB and SH Moosavi. (2001), American Pain Society Bulletin 11(2):1(6-8)

CO₂-induced fear

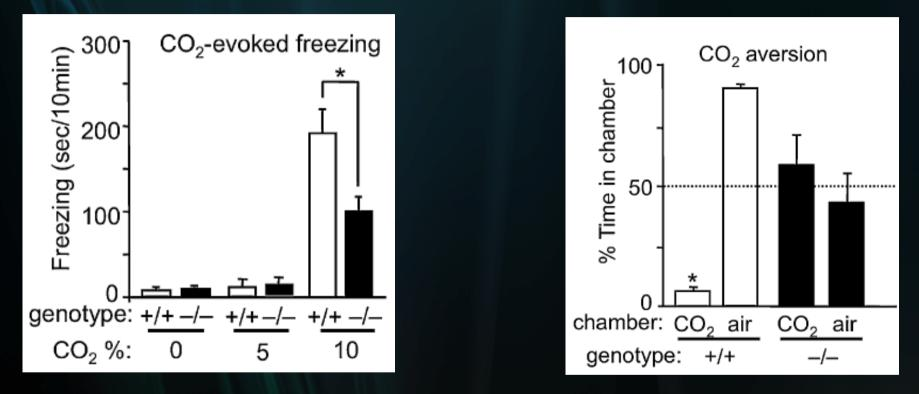


Breathing CO₂ can cause panic in humans.

Brief exposure to 20% CO₂ activates 'panic/defence' related brain circuits in rats (HPA axis etc).

Johnson, P et al.. "Induction of C-Fos in 'panic/defence'-Related Brain Circuits Following Brief Hypercarbic Gas Exposure." *Journal of Psychopharmacology* 25, (2011): 26–36.

CO₂-induced acidosis evokes fear responses in mice



Depends on sensing of acidosis by the ASIC1a channel – ASIC1a knockout mice have much less response

Ziemann et al. (2009). "The amygdala is a chemosensor that detects carbon dioxide and acidosis to elicit fear behavior." *Cell* 139, 5: 1012–1021.

The case for CO₂

The previous studies don't model the euthanasia process.

Some studies find no behavioural signs of distress when exposing rats or mice to CO_2 for humane killing ¹

Others find no physiological signs of stress either²

Maybe the response to CO_2 induces stress but not *distress?*

1 Hackbarth, H-J et al. Euthanasia of rats with carbon dioxide--animal welfare aspects. .Lab Anim 2000, 34:91-6.

2 Valentine, H et al. "Sedation or Inhalant Anesthesia Before Euthanasia with CO2 Does Not Reduce Behavioral or Physiologic Signs of Pain and Stress in Mice." Journal of the American Association for Laboratory Animal Science 51, no. 1 (2012): 50–57.

But see also: Makowska J, Golledge H, Marquardt N, Weary D. Comment on: Sedation or inhalant anesthesia before euthanasia with CO2 does not reduce behavioral or physiologic signs of pain and stress in mice. JAALAS 2013, 51, 396-397

Conclusions

Aversion to CO_2 is significant, outweighing the motivation to eat even when food-deprived.

Aversion is long-lasting.

Aversion occurs at levels where the rat would remain conscious during slow-fill, implying that it may be a serious welfare issue.

What are the Alternatives?

Inert Gases – Nitrogen/Argon etc

Volatile anaesthetics-Isoflurane, Halothane etc.

'Inert' Gases

Animals-remarks/ methods	Fish	Amphibians	Reptiles	Birds	Rodents		Dogs, cats, ferrets and foxes		Non-human primates
Inert gases (Ar, N ₂)	\times	\ge	\times			\times	\ge	(14)	\mathbf{X}

Argon, Nitrogen etc - induce anoxia



Pigs Tolerate Argon for Food Reward

Mohan Raj University of Bristol

 CO_2 – Video Clip

Argon – Video Clip

Raj, A.B.M. and Gregory, N.G. 1995. Welfare implications of gas stunning pigs 1. Determination of aversion to the initial inhalation of carbon dioxide or argon. Animal Welfare, 4:273-280.

But, Rats are Averse to Argon

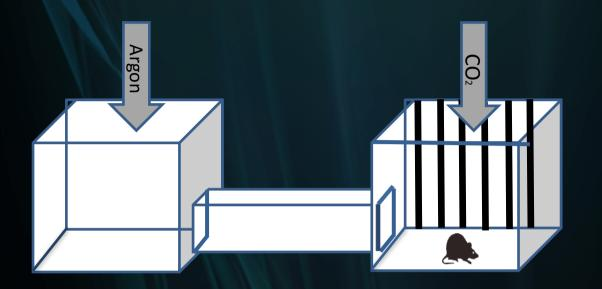


Niel, L and Weary, D.M.. "Rats Avoid Exposure to Carbon Dioxide and Argon." *Applied Animal Behaviour Science* 107, (2007) 100–109. Makowska, I. J., et al.. "Rats Show Aversion to Argon-induced Hypoxia." *Applied Animal Behaviour Science* 114, (2008): 572–581.

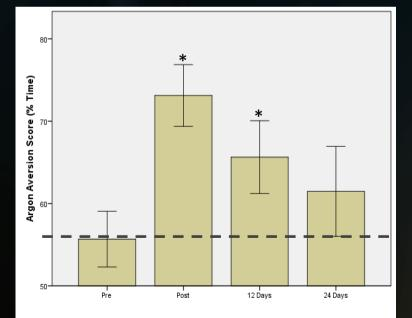


Argon causes even stronger place aversion than CO₂

S+



10/10 rats preferred CO_2 to Argon Average preference shift to $CO_2=17.4\pm3.4\%$),





S-

'Escape' reactions of mice to Nitrogen






Volatile Anaesthetics

+ Possibly less aversive than CO₂

- Health and safety issues
- Normally don't actually kill the animal need to kill with CO₂, physical method etc.









"Involuntary Excitation"

"Given that multiple experiments have shown that isoflurane is less aversive than CO₂, we conclude that the behavioural differences are due to an excitatory phase during induction with isoflurane."

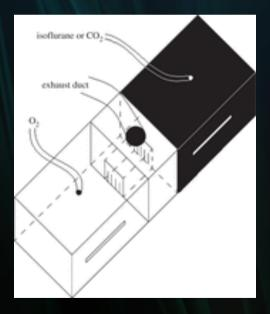
I. J. Makowska and D. M. Weary World Congress on Alternatives to Animal Experimentation 2011

The question then becomes; is involuntary excitation an animal welfare issue?



Evidence of Stress during Isoflurane Induction

Behavioural signs of agitation^{1,2} Induction of brain *c-fos*¹ After more than one exposure Iso becomes as aversive as CO_2^3



Exposure 1 - 4/8 remain in Iso Exposure 2 - 0/8 remain in Iso

- 1. Valentine, H et al.. Am. Assoc. Lab. Anim.Sci.51, no. 1 (2012): 50–57.
- 2. Golledge, HDR, et al. (2011). Altex, 28, 248
- 3. Wong, D et al. "Rat Aversion to Isoflurane Versus Carbon Dioxide." *Biology Letters* 9,1,120121000

Summary – More Questions than Answers?



Carbon dioxide is not the ideal euthanasia agent but it's unclear if Isoflurane is significantly better.

Inert gases are almost certainly worse.

Some Practicalities

Carbon Dioxide or Isoflurane

 CO_2 : gradual fill – ~20-30% chamber volume per minute.

Home cage euthanasia if possible.

Improvements to CO₂ or Isoflurane

Carrying out the procedure in the home cage on relaxed (even sleeping) animals reduces "procedural stress" (handling, unfamiliar environment etc.).

May reduce stress responses during euthanasia itself.





National Centre for the Replacement Refinement & Reduction of Animals in Research

Acknowledgements







Supported by a UK NC3Rs strategic award

2012 Vacation Scholarship

ECLAM/ESLAV Foundation

Animals donated by Charles River, UK

Alice Fodder, Paul Flecknell, Melissa Bateson, Johnny Roughan (Newcastle). Lee Niel (Guelph, Canada). Dan Weary and Joanna Makowska (UBC, Vancouver).

huw.golledge@newcastle.ac.uk



Is Isoflurane Really Better?

